# European American Business Council 2005 Digital Economy Workshop

#### Michael D. Gallagher

Assistant Secretary for Communications and Information
National Telecommunications and Information Administration
U.S. Department of Commerce



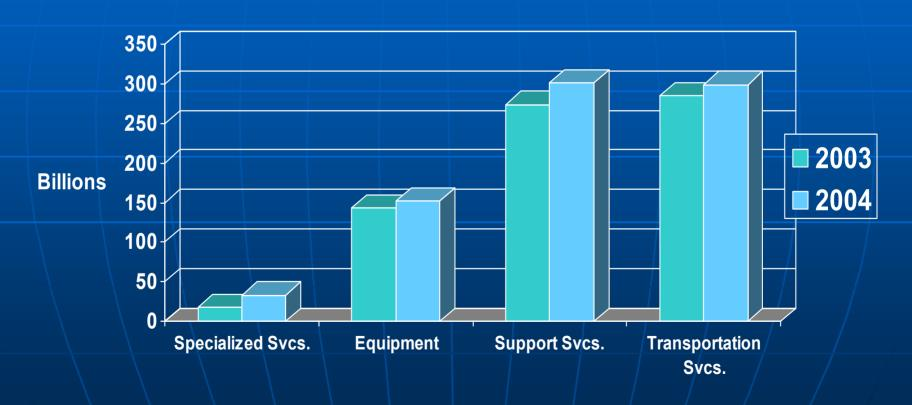
December 19, 2005 www.ntia.doc.gov

# The United States and Europe: Engines For World Growth

- As of 2003 → \$580 billion in annual two-way trade and \$1.7 trillion in two-way stock direct investment.
- The U.S. asset base in the European Union (EU) is greater than in Latin America, Africa, Asia, and the Middle East combined.
- US/EU represents the largest business relationship in the world → 12 million people are employed in the U.S. and 12 million people are employed in the EU whose jobs rely on this business relationship.
- Together, the U.S. and the EU generate over 41% of the world's economic output, as measured in Gross Domestic Product, as well as 41% of the world's wealth.

# U.S. Telecom Market Continues to Grow...

**2004 Total: \$784.5 billion (7.9% growth over 2003)** 2003 Total: \$720.5 billion (4.7% growth over 2002)



Source: TIA's 2004 and 2005 Telecommunications Market Review and Forecast

# **ICT Investment Drives Productivity**

- U.S. productivity grew 4.7% in Q3-2005 and has grown 3.1% over the past four quarters. From December 2000 to December 2004, productivity grew at its fastest 4-year rate in over 50 years.
- From 1Q03-1Q05, major segments of IT investment spending grew between 22% and 48%. IT contributed 8.0% in 2003 and 12.0% in 2004 to the rise in GDP. Private fixed investment reached over \$2 trillion in 1Q05—a 13.1% increase over 1Q04.
- ICT investment has been a driver of growth around the world, not just in the U.S.:
  - In OECD countries, ICT investment typically accounted for between .3 and .8% growth in GDP during 1995-2001.
  - During the period 1995-2003, US average labor productivity (ALP) increased at an average annual growth rate of 3.06% more than double that of the previous 22 years (1973-1995). Nearly half (47%) of ALP growth was due to IT contributions to capital deepening and total factor productivity (TFP). (Source: Progress & Freedom Foundation, Digital Economy Fact Book, 7th edition, 2005)

### The President's Broadband Vision



President Bush speaking at the U.S. Department of Commerce June 24, 2004

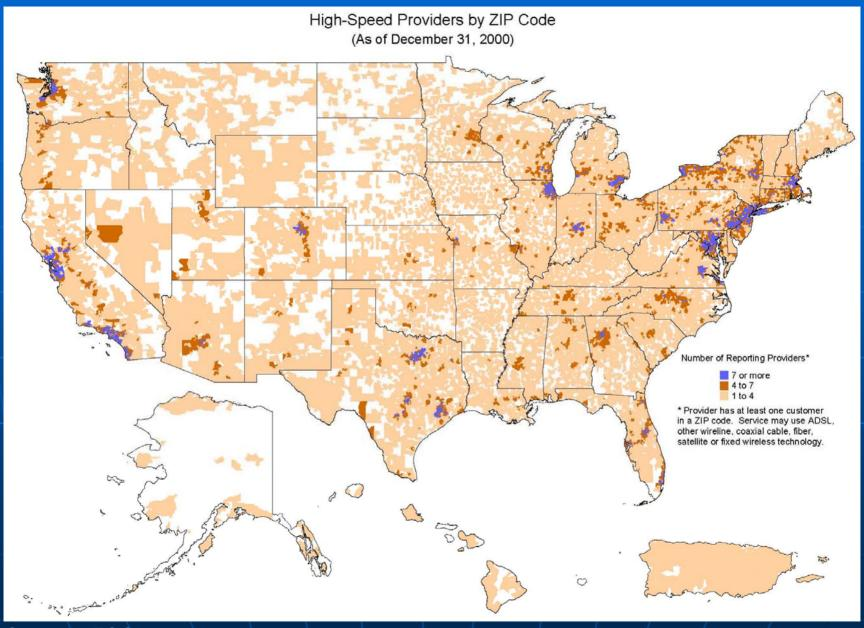
"This country needs a national goal for broadband technology . . . universal, affordable access for broadband technology by 2007."

President George W. Bush,
 Albuquerque, NM, March 26, 2004

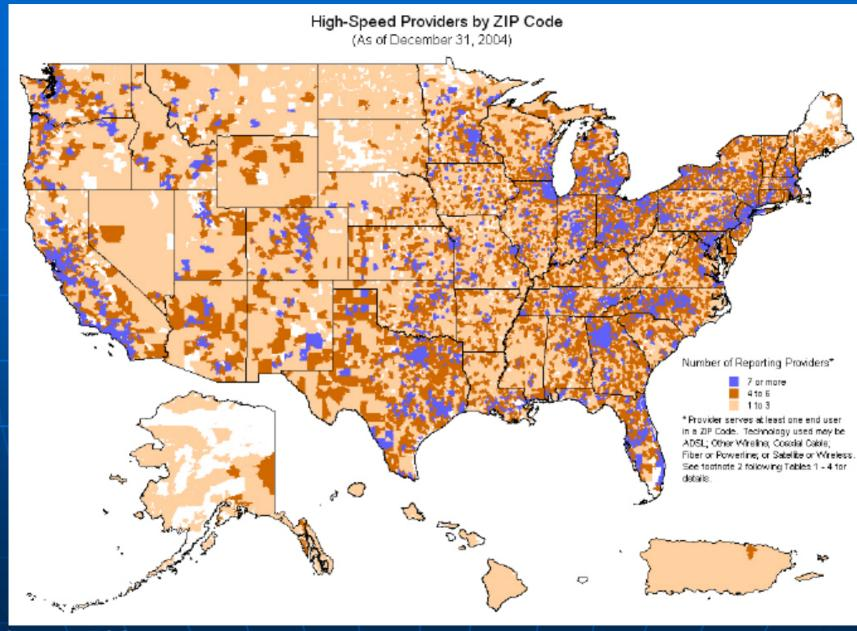
#### Government's Role

"The role of government is not to create wealth; the role of our government is to create an environment in which the entrepreneur can flourish, in which minds can expand, in which technologies can reach new frontiers."

— President George W. Bush, Technology Agenda, November, 2002



Source: FCC



Source: FCC

## **U.S. Priorities**

- President Bush has a vision for making advanced technologies available to all Americans – by creating the economic and regulatory environment to enhance competition and promote innovation.
- The telecom sector is growing dynamically, and many new technologies show great potential for expanding broadband deployment. IP services are having a very dramatic and positive impact on the U.S. economy.
- This Administration is committed to spectrum and broadband policies that create a domestic and international environment for economic growth by removing barriers to the implementation of U.S. technologies and services.
- The President's goal will ensure that all Americans have the personal and economic benefits of high-speed Internet applications and services.

# **Technology's Evolution**

- **1969** → ARPANET
- 1971 → World's first microprocessor developed
- **1973** → Cell phones invented, available to the public in 1977
- 1984 → Internet named and switches to TCP/IP
- **1985** → 599 cell sites
- 1989 → WWW created
- **1992** → Digital cellular telephone system
- 1993 → 52MB additional RAM for PCs cost \$1800
- 1995 → 257 million personal computers (PC) in use worldwide; average PC cost \$1500 (including peripherals); 16 million Internet users worldwide
- 1999 → 375 million wireless subscribers worldwide (76 million U.S. subscribers)
- 2000 → More people watch cable television than broadcast channels
- 2002 → Wireless subscribers surpass fixed telephone line subscribers
- 2004 → Broadband subscribers surpass dial-up subscribers; more chips sold for PC use than business use

#### ■ TODAY →

- Over 964 million Internet users worldwide
- 1.4 billion wireless subscribers worldwide (194.5 million U.S. subscribers)
- •\ 178,025 cell sites
- Smart phones bundled with Internet, email, text messaging, MP3 player, ring tones, digital camera, video/video messaging, and location capability
- PDAs incorporate Wi-Fi and Bluetooth technologies (i.e. Hewlett Packard IPAQ x2000)
- 820 million PCs in use worldwide projected to surpass 1 billion by 2007
- Average PC cost \$841 (including peripherals) dell.com desktops start at \$379
- RAM costs less than one-hundredth what it did in 1993

# **Shared Challenges Ahead**

- We are making strides on both sides of the Atlantic.
- We need to continue to work together to promote free trade, private capital, entrepreneurship and support for private sector innovation.
- It is important to maintain a regulatory environment that allows the private sector do what it does best -- create jobs, drive capital investment, boost markets, and grow our economies.
- Secretary Gutierrez is committed to achieving the objectives of the EU-US TransAtlantic Agenda for Innovation Cooperation and recently participated in the November US-EU Ministerial in Brussels.